


Preloaded Content/Tracks

- A Rain V3
- B Stream V3
- C Ocean V3
- D New Evening Forest V3
- E Deep Relaxation V3
- F Gentle Dreams V3
- G Fantasia Theta Stream V3
- H Lunar Sun V3
- I Deep Relaxation & Ocean

- J Insomnia V3
- K Fantasia Rain V3
- L Gentle Dreams in Evening Forest
- M Gradual with Rain V3
- N Gradual Evening Forest V3
- O Simple & Ocean V3
- P Blue Noise V3
- Q Pink Noise V3
- R White Noise V3

Content copyright Armbruster Enterprises, Inc. dba Sound Pillow[®] and Dr. Harry Henshaw, Ed.D. All rights reserved



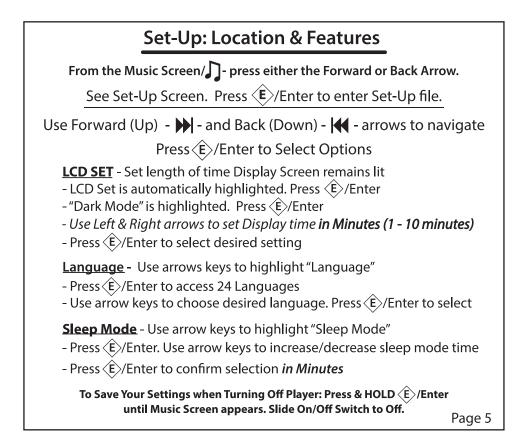
Getting Started

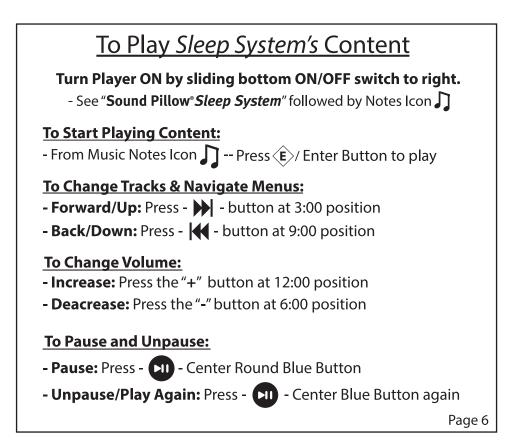
- 1) Plug Sound Pillow Jack into Player.
- 2) Slide ON/OFF Switch to the Right.
- 3) When Notes/ Appear Press E/Enter
- 4) Sleep System is now playing! *Lay back on your Sound Pillow and enjoy*.

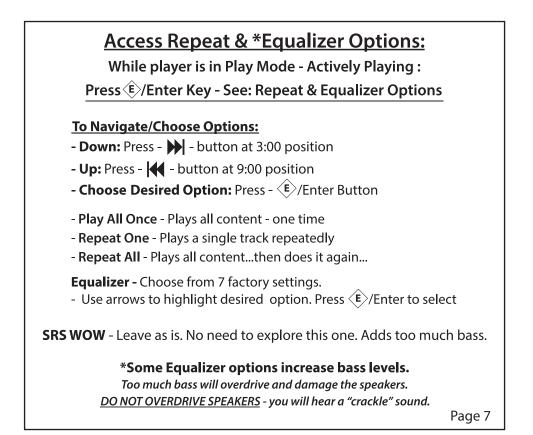
For Best Use of In-Line Volume Control

- A) Turn volume on player to MAX volumePress the "+" symbol on player to level 40.
- B) To adjust volume, use thumb dial on Sound Pillow's in-line volume control. Spin thumb wheel towards the Sound Pillow to increase the volume.

Tip! When player's screen goes dark, press any key to relight.







Access Content List & Delete Options

While player is in Play Mode - but PAUSED:

Press 🖉 /Enter to access: Local Folder - Delete File - Delete All

Local Folder - Lists all content in the player.

- Local Folder is highlighted, press $\langle E \rangle$ /Enter to access content list.
- Use arrow keys to review list of available content.
- Choose a track by pressing $\langle E \rangle$ /Enter. Track starts playing.

Delete File - Allows you to DELETE a single song/track.

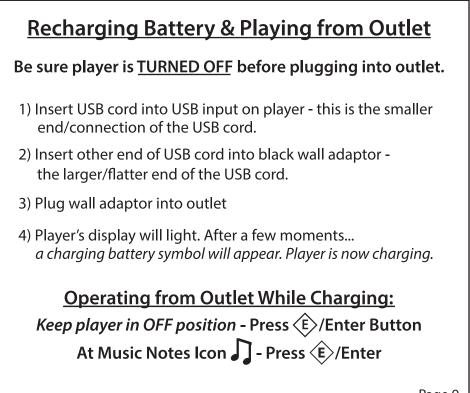
- Use arrow keys to review list of available content.
- Choose the track to delete by pressing $\langle E \rangle$ /Enter.
- Player will ask if you are sure: No or Yes. *No is highlighted*.
- To DELETE: Use arrow key to highlight Yes. Press (E)/Enter.

Delete All - Allows you to delete EVERYTHING

- Use arrow keys to highlight **Delete All**. Press **E**/Enter.
- Player will ask if you are sure: *No is highlighted and only displayed*.
- To DELETE ALL: Use arrow key to highlight Yes. Press (E)/Enter.

NOTE: Once tracks are deleted, they <u>CANNOT</u> be retrieved.

Page 8





Frequently Asked Questions

1) Will player all night?

- Yes. 8 hours or more, on a full charge.
- Players are preset to *Repeat the Same* track, all night.
- See Sleep Mode to set system to turn off during the night.

2) How do I turn player's language back to English?

- From Set-Up Mode Screen: Press (E)/Enter.
- Use Arrows Keys to Highlight Second Option
- Press (E)/Enter.
- Use Arrow Keys to Highlight Option #3 "English"
- Press 🖉/Enter
- Use Arrow Keys to Highlight "Exit" Press (E)/Enter.
- Press either Arrow key to return to Music Notes 🞵 Screen

3) Why does the screen go dark?

- Saves battery life & eliminates display's ambient light.
- Press *any* button to wake it up/turn display back on.

Frequently Asked Questions

4) How is the Sound Pillow[®] Sleep System designed for sleep?

- Our content is evolutionary and "hypnotic" with extended cords, has virtually no beat/rhythm, or loud puctuations of sound/volume changes. The nature sounds and music include binaural tones, which are intended to relax the mind.
- Content includes extended fades-in and fades-out, so as not to be distruptive to the sleeper.
- In conjunction with the great sounding & comfortable Sound Pillow, the system is a naturally-relaxing experience.

5) What are the warranties?

- Sound Pillows: 30 days, against manufacturer's defects.
- Sleep System's Player: 90 days, against manufacturer's defects.

Page 12

Trouble Shooting

1) Sound Pillow[®] sounds muffled: - Turn pillow over...the speakers are facing your mattress.

2) No sound or only one speaker is playing:

- Be sure Sound Pillow's jack is *completely* inserted into player.
- Be sure volume is turned up on Player & in-line volume control.

3) Player won't turn on:

- First: Charge the battery.
- Second: Slide On/Off switch to Off then back to On.

4) Can't download additional content:

- A shorter USB Mini Cable is required.
- Be sure additional content are MP3 files
- Check remaining memory capacity

Still having issues? Email us at Service@SoundPillow.com Phone: 877-846-6488 Mon. - Fri. 9:00am - 5:00pm CST. www.SoundPillow.com

The Legal Page



